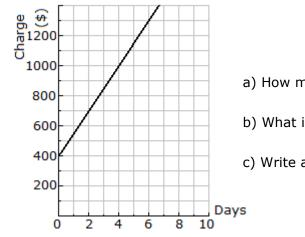
Routine Patterns and Graphs Practice #3

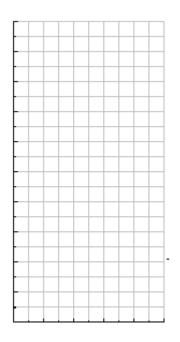
1. A house painter charges \$300 plus \$175 for each day's work.

Complete the table below and graph the result to the right.

Days	1	2	3	4	 8
Cost (\$)					

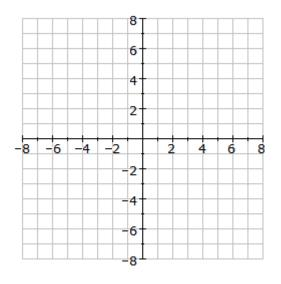
2. Below is the graph of another painter's charges.

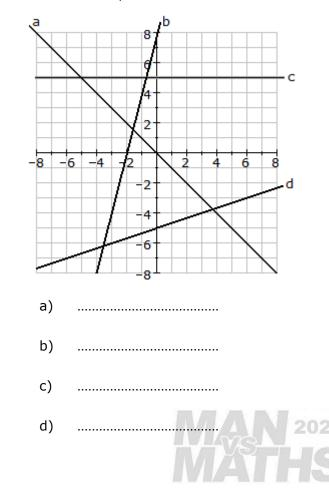




a) How much do you get for \$1000?b) What is the daily charge?

- c) Write an equation for the charge rate:
- 3. Draw the lines on the grid below:
 - a) y = x + 6
 - b) $y = \frac{1}{4}x + 2$
 - c) *y* = 0
 - d) y = -4x 2





4. Write the equations for these lines:

.....

